ISSN 0974-3618 (Print) 0974-360X (Online) www.rjptonline.org



REVIEW ARTICLE

An Insight into the Therapeutic Potential of Pyridopyrimidines as Anticancer Agents

M. Sathish Kumar¹, M. Vijey Aanandhi^{2*}

¹Research Scholar, Department of Pharmaceutical Chemistry and Analysis, School of Pharmaceutical Sciences, Vels Institute of Science, Technology and Advanced Studies, VISTAS, Pallavaram, Chennai-600117 Tamilnadu, India

²Department of Pharmaceutical Chemistry and Analysis, School of Pharmaceutical Sciences, Vels Institute of Science, Technology and Advanced Studies, VISTAS, Pallavaram, Chennai-600117 Tamilnadu, India *Corresponding Author E-mail: hodpchemistry@velsuniv.ac.in

ABSTRACT:

Cancer is one of the major causes of worldwide human mortality. A wide range of cytotoxic drugs are available on the market, and several compounds are in different phases of clinical trials. In recent years, fused pyrimidine derivatives have been considered as a novel class of cancer chemotherapeutic agents that show promising activity against different tumors. The aim of this article is to comprehensively review focused on recent progressions in chemistry and molecular docking by the description of several applications. This strategy enables the hit identification, lead optimization of the designed pyridopyrimidine scaffolds by proceeding molecular docking studies for targeting protein kinases in anticancer activity and which proves a reliable and fast filter in HT virtual screening, thereby providing a pool of ideas for novel lead molecules. In future research has to be carried to fully explore the anticancer efficacy of insilico succeeded molecules through *in vitro* and *in vivo* animal models.

KEYWORDS: Pyridopyrimidine, Biological activity, Kinase, Molecular docking and Anticancer.

INTRODUCTION:

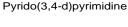
Pyrimidines have a long and distinguished history extending from the days of their discovery as important constituents of nucleic acids to their current use in the chemotherapy¹. Among all heterocyclic compounds, pyrimidines are one of the most important heterocycles exhibiting remarkable pharmacological activities because it is an essential constituent of all cells and thus of all living matter. Many simple fused pyrimidines such as purines and pteridines are biologically active by themselves or are essential components of very important naturally occurring substances (i.e., nucleic acids). The presence of a pyrimidine base in cytosine, uracil and thymine, which are the essential building blocks of nucleic acids (DNA and RNA) is one of the possible reasons for their activities².

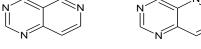
STRUCTURE OF PYRIDOPYRIMIDINES:

There are four possible isomeric structures for pyridopyrimidines, depending on the position of the nitrogen atom in the pyridine moiety.



Pyrido(2,3-d)pyrimidine P





Pyrido(4,3-d)pyrimidine Pyrido(3,2-d)pyrimidine

Activities of pyridopyrimidines:

Pyrimidines are important classes of heterocyclic compounds and exhibit a broad spectrum of biological activities such as anti-inflammatory³⁻⁵, analgesic⁶⁻¹⁰, antimicrobial¹¹⁻²⁰, anti-HIV²¹, antiallergic²², anti-malerial^{23, 24}, anticancer activities ²⁵⁻⁴² etc.

Received on 25.09.2017
 Modified on 09.11.2017

 Accepted on 20.12.2017
 © RJPT All right reserved

 Research J. Pharm. and Tech. 2018; 11(3): 1259-1269.
 DOI: 10.5958/0974-360X.2018.00235.4

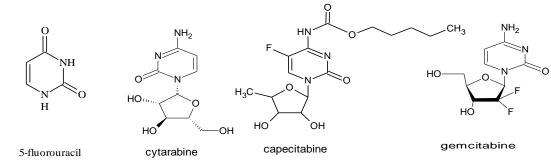


Figure 1: Antitumor drugs

However, the pyridopyrimidine isomers are the least described in the literature because of its difficult and expensive syntheses. Pyrido[3,2-d]pyrimidines have been reported as antimalarial⁴³, as tyrosine kinase inhibitors⁴⁴, as dihydrofolate reductase inhibitors⁴⁵, as anti-HCV agents⁴⁶ and as immunosuppressive drugs⁴⁷. On the other hand, pyrido[3,4-d]pyrimidines are well known as potential anticancer agents⁴⁸, tyrosine kinase inhibitors⁴⁹ and they also efficiently inhibit the action of dehydrofolate reductase causing the death of many pathogenic microorganisms⁵⁰.

In 2003, Huron *et al.*⁵¹, reported a series of pyrido[2,3d]pyrimidines as Tyrosine Kinase inhibitors. The compounds exhibited Significant activity against STIresistant mutant Bcr-abl proteins and they reported that, the Compound was a prototype with picomolar potency and substantial activity against STI571-resistant mutants.

Chemistry of Pyridopyrimidines:

The synthesis of pyridopyrimidine derivatives markedely increased in the literature. Synthesis of some pyrido[2,3d]pyrimidine ring system Synthesis of pyrido[2,3d]pyrimidine derivatives was performed according to the following general strategies:

Fusion of the pyridine ring onto the pyrimidine ring system:

There are four general approaches for the synthesis of

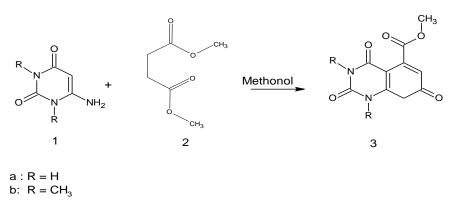
pyrido [2, 3-d]pyrimidines starting from pyrimidine ring system, all of which utilize an appropriately substituted 4-aminopyrimidine. The pyridine ring may be formed via the addition of three carbon atoms (route I), or two carbon atoms (route II), or by the intramolecular cyclization of propionyl derivative (route III) or recently by one -pot reaction of three-component including 4aminopyrimidine (route IV).

Route I synthesis:

The reaction consists of an electrophilic attack on the 5position of the pyrimidine ring and thus only those Pyrimidines that are activated toward electrophilic substitution by the presence of electron donating substituents at the 2 and 4 positions undergo cyclization. 6-aminouracil, 6-amino-1,3-dimethyluracil, 2,4-diaminopyrimidin-6(1H)-one, 6-amino-1-ethyl-1H-pyrimidine-2,4-dione and 6-amino-2-thiouracil have all been converted into pyrido[2,3-d]pyrimidines. A wide variety of reagents have been used in this reaction.

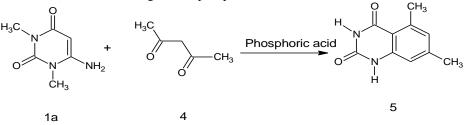
a. Dimethyl acetylenedicarboxylate (DMAD):

Recently unsubstituted 6-aminouracil (1a) 52 and its Nalkyl derivative 1b $^{53, 54}$ have been found to react with dimethyl acetylene dicarboxylate (DMAD) in protic media to give 5-carboxamido-7-oxopyrido [2, 3d]pyrimidines and the probable mechanism has been described.

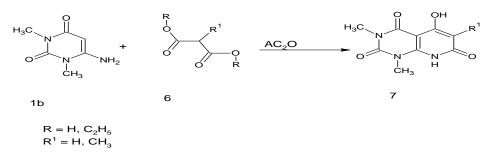


b. 1, 3-Dicarbonyl compounds:

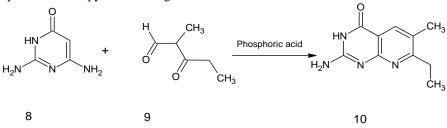
6-Aminopyrimidlnes also react readily with 1, 3 diketones to yield various 5, 6 and 7 substituted pyrido[2,3-d]pyrimidines. Acetyl acetone (4) and 6-aminouracil (1a), for example yielded 5, 7-dimethylpyrido[2,3-d]pyrimidine-2,4-dione (5) when heated together in phosphoric acid^{55} .



Another example for symmetrical diketones, the reaction of malonic acid or ethyl malonate derivatives 6 with 6-amino-1, 3-dimethyluracil (**1b**), for the synthesis of 6-substituted-5-hydroxypyrido[2,3-d]pyrimidin-7-ones (7)^{56, 57}.



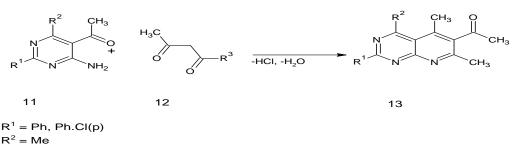
Also, treatment of 2, 4-diaminopyrimidine-6-one (8) with 2-methyl-3-oxopentanal (9) in phosphoric acid 85% afforded 2-amino-7-ethyl-6-methylpyrido[2,3-*d*]pyrimidin-4-(3*H*)-one (10) as the only isolated product which resulted from reaction of the aldehyde function with the 5-position of the pyrimidine ring. Whereas, with unsymmetrical diketones the orientation of the reaction is controlled by the reaction of the most reactive carbonyl group with the 5-position of the pyrimidine ring.



Route II synthesis:

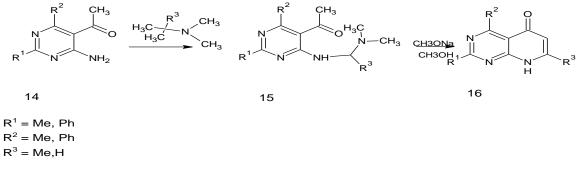
This type of synthesis involves the reaction of an active methylene compound containing an adjacent functional group capable of cyclization with 5-acyl, 5-formyl, or 5-cyano-4-aminopyrimidines. Reaction of 2, 6-disubstituted-5-acetyl-4-aminopyrimidine

(11) with acetylacetone (12) or benzoylacetone afforded new substituted 6-acyl pyrido [2,3-d] pyrimidines (13)⁵⁸.

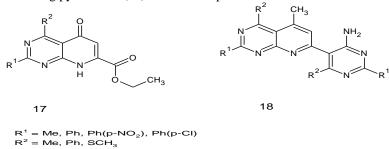


 $R^3 = Me, Ph$

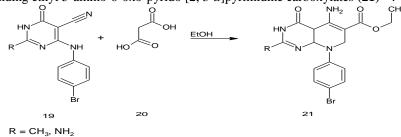
Also, 7-substituted-pyrido[2,3-*d*]pyrimidin-5-ones (**16**) were synthesized by the interaction of 2,6-disubstituted-4amino-5-acetylpyrimidines (**14**) with *N*,*N*-dimethylformamide dimethyl acetal or N, N-dimethylacetamide dimethyl acetal to give N, N-dimethylacetamide 2,6-disubstituted-4-amino-5-acetylpyrimidines (**15**) followed by cyclization under the action of sodium methoxide in methanol⁵⁹.



Similarly, ethyl 5-oxo-pyrido[2,3-d]pyrimidine-7-carboxylate (17) could be obtained *via* condensation of 5-acetyl-4-aminopyrimidines (14) with ethyl oxalate in the presence of sodium ethoxide. The products (18) of the Friedlander self condensation of the starting pyrimidines(14) have been reported ⁶⁰.

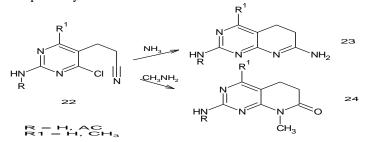


Similarly, 4-(halo phenyl amino)-pyrimidine-5-carbonitrile derivatives (19) treated with malonic acid (20) in ethanol to give the corresponding ethyl 5-amino-6-oxo-pyrido [2, 3-d] pyrimidine carboxylates (21)⁶¹.



Route III synthesis:

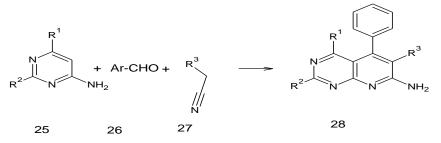
In contrast to the previous synthesis, pyrido[2,3-*d*]pyrimidines prepared by this route are not completely aromatic compounds. Instead they are reduced pyridopyrimidines are obtained by cyclization of an aliphatic propionyl derivative. So, the propionitrile derivative (**22**) yielded the pyrido[2,3-*d*]pyrimidines (**23**)and (**24**) when treated with ammonia or methylamine respectively $^{62, 63}$.



Route IV synthesis:

A series of pyrido[2,3-*d*]pyrimidines and their polycyclic derivatives have been prepared by one-pot three component reaction of 4-aminopyrimidines, aromatic aldehydes and active methylene compounds (alkyl nitriles, cyclic ketones, cyclic diketones). This efficient synthesis was done thermally with or without using catalysis, under microwave irradiation conditions or under ultrasonic irradiation as a recent trend. The reaction occurs *via* an initial formation of the arylidene, from the condensation of benzaldehyde and active methylene compounds, which suffer nucleophilic attack to give the Michael adduct. Then cyclization and auto-oxidation took place to afford the fully aromatized compound.

Gazzar et al. 64 , have reported a series of pyrido[2,3-*d*]pyrimidine derivatives(**28**) by the one-pot reaction of the appropriate 2, 6-disubstituted-4-amino-pyrimidine (**25**), aldehyde (**26**) and alkyl cyanide (**27**) in dimethylformamide.



Biochemical targets of fused pyridopyrimidines:

Nasser S.M. Ismail et al.⁶⁵, have reported synthesis of Pyrazolopyrimidines are fused heterocyclic ring systems which structurally can consider as bioisosteres of adenine, which is fundamental for every aspect of cell life. The Pyrazolo[3,4-d]pyrimidines derivatives have been explored for their inhibitory activity towards various protein kinase enzymes and their role as anticancer agents. Number of studies has explored their SAR, as well as conformation and orientation requirements for kinase binding site through modeling studies. This could provide insight to a medicinal chemist for a comprehensive and target oriented information for development of clinically viable pyrazolo[3,4-d]pyrimidine based anticancer drugs.

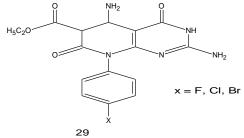
P. Shanmugasundaram et al.⁶⁶, have reported Synthesis of pyrido(2, 3-d)pyrimidine-carboxylate derivatives(**29**) and evaluated for cytotoxic activity of using three human cancer cell lines [i.e.colon cancer (HT29), liver cancer (HepG2), cervical cancer (Hela)] with MTT assay. It is seen that all the synthesized compounds showed significant activity. The GI50 of the compound ,ethyl-2,5-diamino-8-(4-chlorophenyl)-4,7-dioxo-

3,4,5,6,7,8 hexahydro pyrido(2,3-d)pyrimidine-6carboxylate, was found at 18 and 17 μ g/mL on HT29 and HepG2 cell lines, respectively. The GI50 of the compound,ethyl-5-amino-8-(4-flourophenyl)-2-methyl-4,7-dioxo-3,4,5,6,7,8hexahydropyrido(2,3-d)

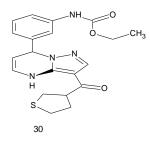
pyrimidine-6-carboxylate was found at 20 μ g/mL on Hela cell lines.

The total growth inhibition (TGI) of the compound, ethyl-2,5-diamino-8-(4-chlorophenyl)-4,7-dioxo-

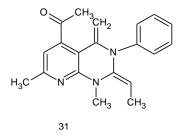
3,4,5,6,7,8 hexahydro pyrido(2,3-d)pyrimidine-6carboxylate was found at 35 and 41 μ g/mL on HT29 and HepG2 cell lines, respectively. The TGI of the compound, ethyl-5-amino-8-(4-fluorophenyl)-2-methyl-4,7-dioxo-3,4,5,6,7,8 hexahydro pyrido(2,3d)pyrimidine-6-carboxylate was found at 49 μ g/ml on Hela cell lines.



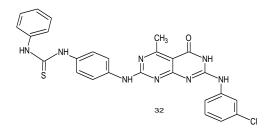
Osama M. Ahmed et al.⁶⁷, have reported new series of pyrazolo[1,5-*a*]pyrimidine derivatives (**30**)were synthesized and screened for their *in vitro* antitumor activity against three human carcinoma cell lines, namely colorectal carcinoma (HCT116), prostate adeno carcinoma (PC-3) and liver carcinoma (HepG-2) using MTT cytotoxicity assay at 100 μ g/ml. Some of the tested compounds displayed good anticancer activities against HCT-116 and PC-3 cells. Whereas, some compounds showed better antitumor activity and the rest of the compounds against both cell lines.



Sladowska et al.⁶⁸, have synthesized 7-methyl-3-phenyl-2,4-dioxo-1,2,3,4-tetrahydropyrido[2,3-d]pyrimidine-5-carboxylic acid(**31**) and screened for analgesic, anxiolytic, blood pressure activity on mice.

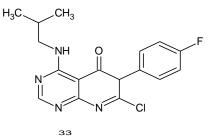


Samir M. Moghazy et al^{69} ., reported a series of 2,5,7trisubstituted pyrimido[4,5-*d*]pyrimidines (**32**)were designed based rational drug design for cyclin-dependent kinase (CDK2) and synthesized. The coordinate for the protein structure was obtained from the RCSB Protein Data Bank (PDB). Protein Structure was prepared using Discovery Studio (DS 2.0) software package 6-Amino-2thiouracil is reacted with an aldehyde and thiourea to prepare the pyrimido[4,5-*d*]-pyrimidines. Alkylation and amination of the latter ones give different amino derivatives. These compounds show potent and selective CDK inhibitory activities and inhibit in vitro cellular proliferation in cultured human tumor cells.

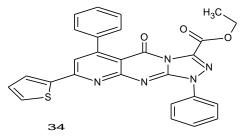


al.⁷⁰. Ibrahim DA et have synthesized 4aminopyrido[2,3-d]pyrimidine derivatives (33) as CDK2/Cyclin A, CDK4/Cyclin D, EGFR and anti-tumor was evaluated by cytotoxicity studies in A431a, SNU638b, HCT116 and inhibition of CDK2-Cyclin A, CDK4/Cyclin D and EGFR enzyme activity in vitro. The anti-proliferative and CDK2-Cyclin A inhibitory activity of these compounds was significantly more active than roscovotine with IC₅₀ 0.3 and 0.09 µM respectively.

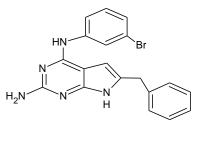
Molecular modeling study, including fitting to a 3Dpharmacophore model, docking into cyclin dependant kinase2 (CDK2) active site and binding energy calculations were carried out and these studies suggested the same binding orientation inside the CDK2 binding pocket for these analogs compared to ATP.



Yasser H. Zaki et al.⁷¹, have synthesized a series of pyrido[2,1-b]pyrimido [1,3,5]thiadiazinones (34) by aminomethylation of pyridopyrimidinethione with formaldehyde solution (37%) and different primary aromatic amines. Another series of pyridopyrimido[2,1b][1,3]thiazinones was prepared by Michael addition reaction of pyridopyrimidinethione to the activated double bond of a number of arylidene malononitrile and 2-(benzo[1,3]dioxol-5-ylmethylene)malononitrile. Α comparative study of the biological activity of the synthesized compounds with chloramphenicol and trimethoprim/sulphamethoxazoles and reported synthesized compounds showed adequate inhibitory effects on the growth of Gram-positive and Gramnegative bacteria.

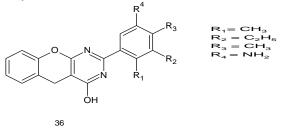


Gangjee. A et al.⁷², reported *N*4-phenyl substituted-6-(2phenylethylsubstituted)-7*H*-pyrrolo[2, 3-*d*]pyrimidine-2,4-diamines (**35**) as homologated series of our previously published RTK inhibitors. They reasoned that increased flexibility of the side chain, which determines potency and selectivity, would improve the spectrum of RTK inhibition and remarkable inhibitory activity against epithelial growth factor receptor (EGFR), vascular endothelial growth factor receptor-1 (VEGFR-1), platelet-derived growth factor receptor-b (PDGFR-b).

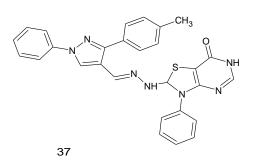


35

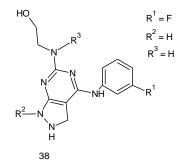
Hadfield JA et al.⁷³, studied on a series of novel substituted bezopyrano[2,3-*d*]pyrimidines derivatives (**36**) and tested for cytotoxic activity against a panel of cancer cell lines including the P388 lymphocytic leukemia cell line. In the series unsubstituted parent compound, some methoxylated derivatives and a cyclohexyl derivative all exhibited potent cytotoxic activity.



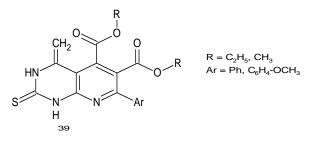
Bekhit A et al.⁷⁴, 74 reported a series of 1H-pyrazolyl derivatives of thiazolo[4,5-*d*]pyrimidines (**37**) were examined for their *in-vivo* anti-inflammatory activity and also evaluated for *in-vitro* antimicrobial activity.



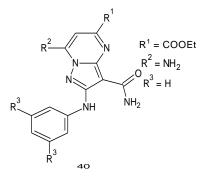
Kim DC et al.⁷⁵, reported a series of 1,4,6-trisubstituted pyrazolo[3,4-*d*]pyrimidines (**38**) capable of selectively inhibiting CDK2 activity by derivatization at C-4, C-6 and N-1 with various amines and lower alkyl groups. In this series, 4-anilino compounds exhibited better CDK2 inhibitory activity and antitumor activity. The compounds having a 3-fluoroaniline group at C-4 showed comparable or superior CDK2 inhibitory activity to those of olomoucine and roscovitine as reference compounds. In general, the unsubstituted compounds at N-1 possessed higher potency than the substituted compounds for the CDK2 inhibitory activity. The compounds exhibited potent cell growth inhibitory activity against human cancer cell lines, but their CDK2 inhibitory activities were slightly poorer than olomoucine.



Mohamed NR et al.⁷⁶, reported condensation of 6-amino-2-thiouracil with aromatic aldehydes afforded azomethine derivatives. The formed azomethines underwent [4+2] cycloaddition with enaminones and enaminonitrile to form the corresponding condensed pyrimidines respectively. On the other hand, the interaction of azomethine derivatives with acetylene derivatives afforded the corresponding pyrido[2,3*d*]pyrimidines(**39**) and screened for the antimicrobial and antitumor activity.

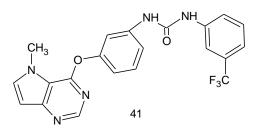


Mukaiyama H et al.⁷⁷, have reported a series of novel pyrazolo[1,5-*a*]pyrimidines (40) as c-Src kinase inhibitors to improve the *in vitro* potency of the c-Src inhibitor and to address its hERG liability focusing on two regions of the lead compound. The blockade of the delayed cardiac current rectifier K⁺ channel was overcome by replacing the ethylenediamino group with an amino alcohol group at the 7-position. In addition, modifying the substituent at the 5-position and the side chain groups on the amino alcohols at the 7-position enhanced the intracellular c-Src inhibitory activity and increased central nervous system (CNS) penetration.



Aisha A.K. Al-Ashmawy et al.⁷⁸, have synthesized a series of 2-substituted-4-morpholino-pyrido[3,2-d]pyrimidine and pyrido[2,3-d]pyrimidine analogs as PI3K α /mTOR inhibitors. Unlike many PI3K α /mTOR dual inhibitors, these compounds displayed selectivity for PI3K α . Based on its potent enzyme inhibitory activity, selectivity for PI3K α and good therapeutic index in 2D cell culture viability assays, compound 4h was chosen to be evaluated in 3D culture for its IC₅₀ against MCF7 breast cancer cells as well as for docking studies with both enzymes.

Oguro Y et al.⁷⁹, have synthesized a series of pyrrolo[3,2-*d*]pyrimidine derivatives (**41**) and evaluated their application as type-II inhibitors of vascular endothelial growth factor receptor 2 (VEGFR2) kinase. Incorporation of diphenyl urea moiety at the C4-position of the pyrrolo[3,2-*d*]pyrimidine core *via* an oxygen linker resulted in compounds that were potent inhibitors of VEGFR2 kinase as antitumor activity.



MOLECULAR DOCKING STUDIES:

Docking has become an essential tool in structure-based ligand design. It is widely applied and meets very heterogeneous demands. Of course a major task remains the identification of new active compounds for a particular target protein. Docking proves a reliable and fast filter in HT virtual screening⁸⁰, thereby providing a pool of ideas for novel lead structures, and can show several success stories⁸¹. Many research groups apply docking and scoring methods, when synthesis and experimental testing have already been performed, in order to correlate the scores with the biological activity⁸². Often the explanation or affirmation of a binding mode for a (structurally new) class of

compounds is desired⁸³. Many docking approaches aim to find out, whether a specific docking methodology and/or which scoring functions are best suited for a particular target system. Therefore it is tested, if correct binding orientations can be reproduced⁸⁴. Furthermore, databases seeded with active molecules are screened to investigate, if as new descriptors. The latter are based on solvent accessible surface areas and account for conformational entropy changes and desolvation effects of both ligand and receptor upon binding, which are crucial but nevertheless often neglected aspects of the binding process. A training set of 100 and attest set of 24 protein-ligand complexes are used and confirm accurate affinity prediction and therefore applicability of the new functions as filters to guide compound selection after docking.

Anticancer activity by different biochemical targets:

The biological investigations of pyrazolo[3,4d]pyrimidines have revealed that substitution of various groups on the scaffold imparts anticancer activity through inhibition of different target enzymes.

1. Mitogen-activated protein kinases (MAPK) inhibitors:

p38 Kinases are members of the mitogen-activated protein kinase family that transduce signals from various environmental stresses, growth factors, and steroid hormones. Four p38 MAP kinases have been identified. Increased levels of activated p38 are markers of poor prognosis. In 2007, Dhillon et al.⁸⁵, explored the role of MAPK pathways in cancer. Cancerous mutations in MAPK pathways are frequently affecting Ras and B-Raf in the extracellular signal-regulated kinase pathway. Stress-activated pathways, such as Jun N-terminal kinase and p38, largely seem to counteract malignant transformation.

2. Src kinase inhibitors:

Src kinases are a family of nine different PTKs, including c-Src, c-Yes, Fyn, Lck, Lyn, Hck, Frk, Blk, and c-Fgr of which Src is the pro-totype⁸⁶. Src Ks can regulate a number of signaling pathways that impact on the behavior of tumor cells, including proliferation, survival, migration, invasion, and angiogenesis. Src tyrosine kinase expression is frequently elevated in a number of epithelial tumors including colon, breast, prostate, lung, ovary, and pancreas compared with the adjacent normal tissues. Interestingly, Src kinase can be considered as key modulator of cancer cell invasion and metastasis. In 2011, Kumar et al⁸⁷. explored the antiproliferative and proapoptopic activities of fused[3,4d]pyrimidines as Src kinase inhibitors in human ovarian adenocarcinoma (SK-Ov-3), breast carcinoma (MDA-MB-361), and colon adenocarcinoma (HT-29).

3. Cyclin-dependent kinase 2 inhibitors:

The cyclin-dependent kinases (CDKs) are a family of serine threonine protein kinases, which play a crucial role in the cell cycle progression^{88, 89}. In2003, Kim et al⁹⁰ introduced a new series of 1, 4, 6-trisubstituted pyrazolo[3,4-d]pyrimidines capable of selectively inhibiting CDK2 activity. The synthesized compounds were evaluated for their inhibitory activity against CDK2 and EGFR enzymes.

4. Abl-tyrosin kinase inhibitors:

Bcr-Abl is regarded as highly attractive target for drug intervention since the Bcr-Abl fusion gene encodes a constitutively activated kinase. Drug discovery that specifically targeted the ATP binding site of a single kinase is regarded as quite a challenging task since hundreds of protein kinases were known in the human genome. In 2008, Schenone et al⁹¹ reported synthesis of new 4-amino substituted pyrazolo[3,4-d]pyrimidines along with their activity in cell-free enzymatic assays on Src and Abl tyrosine kinases. Some compounds emerged as good dual inhibitors of the two enzymes, showed antiproliferative effects on two Bcr-Abl positive leukemia cell lines K-562 and KU-812, and induced apoptosis ⁹².

5. EGFR tyrosine kinase inhibitors:

EGFR (epidermal growth factor receptor) is a receptor tyrosine kinase that exists on the cell surface and is activated by binding with specific ligands, including epidermal growth factor and transforming growth factor α (TGF a). EGFR signaling pathway is one of the most important pathways that regulate growth, survival, proliferation, and differentiation in mammalian cells. Over expression or constant activation of EGFR results in uncontrolled cell division which has been associated with a number of cancers, including lung cancer, anal cancers and glioblastoma multiform⁹³. In 1997, Traxler et al.⁹⁴ optimized a class of the pyrazolo [3, 4-d]pyrimidines producing a series of 4-(phenylamino)-1H- pyrazolo[3,4-d]-pyrimidines as highly potent inhibitors of the EGF-R tyrosine kinase.

6. kinases and CDK1 inhibitors:

Aurora kinase is a serine/threonine kinase involved in the regulation of various stages of mitosis. Therefore, it is an important regulator in maintaining normal cell cycle process⁹⁵. Aurora A isexpressed from the late S phase, peaking at G2/M phase and declining at the G1 phase and is involved in centrosome maturation and separation, bipolar spindle assembly, and mitotic entry⁹⁶.

7. Antitumor activities against HL-60 (human leukemia cancer cell):

Song and his coworkers⁹⁷ illustrated the synthesis of novel fluorinated pyrazolo[3,4-d]pyrimidine derivatives

containing 1,3,4-thiadiazole. The antitumor activities of the synthesized compounds evaluated against HL-60 by an MTT assay⁹⁸.

CONCLUSION:

Based on all literature findings, can design many different pyridopyrimidine scaffold derivatives followed by molecular docking studies for different target kinases was reported for cancer chemotherapy. Among all fused pyrimidine derivatives pyridopyrimidines were least focused. Hence, in this review helpful to design and pyridopyrimidine derivatives, proceeding novel molecular docking studies for anticancer activity which proves a reliable and fast filter in HT virtual screening, thereby providing a pool of ideas for novel lead structures. In future research has to be carried to fully explore the anticancer efficacy of synthesized derivative in vitro and in vivo animal models.

ACKNOWLEDGEMENT:

The authors are thankful to Vels Institute of Science, Technology and Advanced Studies (VISTAS) and its management for providing research facilities and encouragement.

REFERENCES:

- Jain KS, Chitre TS, Miniyar PB, Kathiravan MK. Biological and medicinal significance of pyrimidines. Curr sci 2006; 90(6):793-803
- 2. Acheson RM. An introduction to the chemistry of heterocyclic compounds. 2nd ed. New York: John Wiley and Sons; 196, 346.
- E Gazzar AR, Hussein HA. Synthesis and biological evaluation of thieno [2, 3-d]pyrimidine derivatives for anti-inflammatory, analgesic and ulcerogenic activity. Acta Pharm 2007; 57:395–411
- Sondhi SM, Dinodia M. Synthesis, anti-inflammatory and analgesic activity evaluation of some pyrimidine derivatives. Indian J Chem 2009; 49B:273-81
- Bruno O, Brullo C. Synthesis and pharmacological evaluation of 5H-[1] benzopyrano[4,3-d] pyrimidines effective as antiplet/analgesic agents. Bioorg Med Chem 2004; 12:553-61
- Sladowska H, Sabiniarz. Synthesis and pharmacological properties of N,N-dialkyl(dialkenyl) amides of 7-methyl-3-phenyl-1-[2hydroxy-3-(4-phenyl-1-piperazinyl)propyl]-2,4-dioxo-1,2,3,4tetrahydropyrido-[2,3-d]pyrimidine-5-carboxylates.IL Pharmaco 2003; 58:25-32
- Bruno O, Brullo C. Progress in benzopyrano[4,3-d]pyrimidin-5amine series: 2-methoxy derivatives effective as antiplatelet agents with analgesic activity. IL Pharmaco 2002; 753-58
- Bruno O, Brullo C. Synthesis and pharmacological evaluation of 2,5-Cycloamino-5H-benzopyrano[4,3-d]pyrimidines with In-vitro Antiplatelet Activity. Bioorg Med Chem Lett 2001 29; 1397-400
- Sladowska H, Sieklucka-Dziuba M. Synthesis and pharmacological properties of 1-(4-substituted)butyl derivatives of amides of 7-methyl-3-phenyl-2,4-dioxo-1,2,3,4tetrahydropyrido[2,3-d]pyrimidine-5-carboxylic acid. IL Pharmaco 1999; 55:06-12
- Devesa I, Alcaraz JM. A new pyrazolo pyrimidine derivative inhibitor of cyclooxygenase-2 with anti-angiogenic activity. Eur J Pharmacol 2004; 488: 225-30
- Vaghasia SJ, Shah VH. Microwave assisted synthesis and antimicrobial activity of novel pyrimidine derivatives. J Serb Chem Soc 2007; 72(2):109–17
- 12. Kumar N, Tiwari S, Yadav AK. Pyrido[2,3-d]pyrimidine and their

ribofuranosides: Synthesis and antimicrobial investigations. Indian J Chem 2007; $46B{:}702{-}716$

- Schenone S, Bruno O. Synthesis of 1-(2-chloro-2-phenylethyl)-6methylthio-1H-pyrazolo[3,4-d]pyrimidines4-amino substituted and their biological evaluation. Eur J Med Chem 2004; 39:153-60
- Sondhi SM, Goyal RN. Synthesis and biological evaluation of 2thiopyrimidine derivatives. Bioorg Med Chem 2005; 13:3185–95
- Pandey S, Suryawanshi SN. Synthesis and antileshmanial profile of some novel terpenyl pyrimidines. Eur. J. Med. Chem 2004; 39:969-73
- Donkor, Queener SF. Synthesis and DHFR inhibitory activity of series of 6-substituted 2,4-diaminothieno[2,3-d]pyrimidines. Eur J Med Chem 2003; 38:605-11
- Deshmukh MB, Salunke SM. A novel and efficient one step synthesis of 2-amino-5cyano-6hydroxy-4-aryl pyrimidines and their antibacterial activity. Eur J Med Chem 2009; 44:2651-4
- Salahuddin Md, Singh S, Shantakumar SM. Synthesis and antimicrobial activity of some novel benzo thieno pyrimidines. Rasayan J chem 2009; 2(1):167-73
- Naik TA, Chikhalia KH. Studies on synthesis of pyrimidine derivatives and their pharmacological evaluation. E-J chem 2007; 4(1):60-6
- Habib NS, Soliman R. Synthesis of Thiazolo[4,5-d]pyrimidine Derivatives as potential Antimicrobial Agents. Arch Pharm Res 2007; 30(12):1511-20
- Gazivoda T, Raic-Malic S. Synthesis, cytostatic and anti-HIV evaluations of the new unsaturated acyclic C-5 pyrimidine nucleoside analogues. Bioorg Med Chem 2008; 16:5624–34
- Rahaman Sk A, Prasad YR. Synthesis and anti-histaminic activity of some novel pyrimidines. Saudi Phar J 2009; 17(3):259-64
- Agarwal A, Srivastava. Synthesis of 2, 4, 6-trisubstituted pyrimidines as antimalerial agents. Bioorg Med Chem 2005; 13:4645–50
- Agarwal A, Srivastava K. Synthesis of 4-pyrido-6aryl-2substituted amino pyrimidines as a new class of antimalerial agents. Bioorg Med Chem 2005; 13:6226-32
- Hadfield JA, Pavlidis VH, Perry PJ, McGown AT. Synthesis and anticancer activities 4-oxobenzopyrano [2, 3-d]pyrimidines. Anticancer Drugs 1999; 10:591-5
- 26. Kim DC, Lee YR. Synthesis and biological evaluations of pyrazolo[3,4-d]pyrimidines as cyclin-dependent kinase 2 inhibitors. Eur J Med Chem 2003; 38: 525-32
- Matulenko MA, Gomtsyan A. 4-Amino-5-aryl-6arylethynylpyrimidines: Structure–activity relationships of nonnucleoside adenosine kinase inhibitors. Bioorg Med Chem 2007; 15:1586–605
- Schenone S, Bruno O. Antiproliferative activity of new 1-aryl-4amino-1H-pyrazolo[3, 4-d]pyrimidine derivatives toward the human epidermoid carcinoma A431 cell line. Eur J Med Chem 2004; 39: 939–46
- Krizmanic I, Visnjevac A. Synthesis, structure, and biological evaluation of C-2 sulfonamido pyrimidine nucleosides. Tetrahedron 2003; 59:4047–57
- Mohamed NR, Ali YM. Utility of 6-amino-2-thiouracil as a precursor for the synthesis of bioactive pyrimidine derivatives. Bioorg Med Chem 2007; 15: 6227–35
- Singh P, Kaur P. Syntheses and anti-cancer activities of 2-[1-(indol-3-yl-/pyrimidin-5-yl-/pyridine-2-yl-/quinolin-2-yl)-but-3enylamino]-2-phenyl-ethanols. Bioorg Med Chem 2007; 2386–95
- 32. Gangjee A, Wei L. Design,Synthesis and x- ray crystal structure of classical and Non classical 2 – amino 4- oxo- 5- substituted 6ethyl thieno[2,3-d]pyrimidines as a Dual Thymidylate Synthase and Dihydrofolate Reductase inhibitors and as a potential anti tumor agents. J Med Chem 2009; 52: 4982-02
- Paoli CM, Marcella R. Pthalein derivatives as a tool in thymidylate synthase inhibition. J Med Chem 1999; 42:2112-24
- 34. John KR, Binghe W. A chemical model for the fragmentation reaction in thymidylate synthase catalysis,synthesis and evaluation of a 5-methylene-1-(1,2,3,4-tetrahydroquinolyl)-6-allyluridine. J Org Chem 1993; 58:2738-46

- 35. Wang L, Cherian C. Synthesis and anti tumor activity of a novel series of 6- substituted Pyrrolo[2,3,-d] pyrimidine thienoyl anti folate inhibitors of purine biosynthesis with selectivity for high affinity folate receptors and proton – coupled folate transpoter over the reduced folate carrier for cellular entry. J Med Chem 2010; 53:1306-18
- 36. Bavetsias V, Jackman AL. Folate Based inhibitors of thymidylate synthase : Synnthesis and anti tumor activity of y linked sterically hindered di peptide analogues of 2 – Desamino – 2- methyl – N¹⁰- propargyl – 5,8- dideazafolic acid. J Med Chem 1997; 40:1495-10
- Gangjee A, Mavandadi F. 2-Amino-4-oxo-5-substitutedpyrrolo[2,3-d]pyrimidines as Nonclassical Antifolate Inhibitors of Thymidylate Synthase. J Med Chem 1996; 39:4563–568
- Gangjee A, Zeng Y. Design and Synthesis of Classical and Nonclassical 6-Arylthio-2,4-diamino-5-ethyl pyrrolo[2,3d]pyrimidines as Antifolates. J Med Chem 2007; 50:3046–53
- Jain HD, Phan J, Lin X. Dual Inhibitors of Thymidylate Synthase and Dihydrofolate Reductase as Antitumor Agents: Design, Synthesis, and Biological Evaluation of Classical and Nonclassical Pyrrolo[2,3-d]pyrimidine Antifolates. J Med Chem 2006; 49:1055–65
- Jones TR, Sithem MJ. Quinazoline Antifolates Inhibiting Thymidylate Synthase: Variation of the Amino Acid. J Med Chem 1986; 29:1114-18
- Degraw JI, Colwell WT. Synthesis and Anti folate Properties of 5,10-Methylenetetrahydro-8,IO-dideazaminopterin. J Med Chem 1986; 29:1786-89.
- Rosowsky A, Danenberg P. Methotrexate Analogues. Effect of γaminobutyric Acid Spacers between the Pteroyl and Glutamate Moieties on Enzyme Binding and Cell Growth Inhibition. J Med Chem 1986; 29:1872-76
- 43. Shaoyong Ke, Liqiao Shi. Steroidal[17, 16-d]pyrimidines derived from dehydroepiandrosterone: A convenient synthesis, antiproliferation activity, structure-activity relationships, and role of heterocyclic moiety. Sci Rep. 2017; 7: 44439.
- 44. A Gangjee, Y Zhu, and SF Queener, Development of a Binding Model to Protein Tyrosine Kinases for Substituted Pyrido[2,3d]pyrimidine Inhibitors. Med. Chem., 1998, 41, 4533-4541
- 45. NL Colbry, EF Elslager. Synthesis, antifolate, and antitumor activities of classical and nonclassical 2-amino-4-oxo-5substituted-pyrrolo[2,3-d]pyrimidines.J. Med. Chem., 1985, 28, 248-252 J Med Chem. 2001 Jun 7; 44(12):1993-2003.
- 46. Design, Synthesis, and Biological Evaluation of Novel Conformationally Constrained Inhibitors Targeting EGFR
- Rostom SA, Ashour HM, Abd El Razik HA. Synthesis and biological evaluation of some novel polysubstituted pyrimidine derivatives as potential antimicrobial and anticancer agents. Arch Pharm 2009; 342(5):299-310.
- Singh P, Kaur P, Kumar S. Synthesis and anti-cancer activities of 2-[1-(indol-3-yl-pyrimidin-5-yl-pyridine-2-yl-quinolin-2-yl)-but-3enylamino]-2-phenyl-ethanols. Bioorg Med Chem 2007; 15(6):2386-95.
- Dorsey JF, Jove R, Kraker JA, Wu J. The Pyrido [2, 3d]pyrimidine PD180970 Inhibits Tyrosine Kinase and Induces Apoptosis of K562 Leukemic Cells¹ cancer Res. 2000; 60:3127-31.
- Rostom SA, Ashour HM. Synthesis and biological evaluation of some novel polysubstituted pyrimidine derivatives as potential antimicrobial and anticancer agents. Arch Pharm 2009; 342(5):299-310.
- Huron. Flying under the radar: the new wave of BCR-ABL inhibitors. Myeloproliferative Disorders. J. Heterocycl. Chem., 2002, 39, 1095-1105
- 52. S Bondy, W Watkins. The chemistry of pyrido[2,3-d]pyrimidines and their applications. Journal of Chemical and Pharmaceutical Research, 2016, 8(3):734-772
- GL Anderson, JL Shim, AD Broom, J. Org. Chem., 1977, 42, 993-996.
- 54. JL Shim, R Niess. Acylation of some 6-aminouracil derivatives. J.

Org. Chem., 1972, 37, 578-581

- 55. RK Robins, GH Hitchings. A New Synthesis of Pyrido [2,3-d] pyrimidines via Condensation of 1,3-Diketones and 3-Ketoaldehydes with 4-Aminopyrimidines, J. Am. Chem. Soc., 1958, 80(13), 3449-3457
- HC Scarborough. Pyrano [2,3-d]- and Pyrido [2,3-d] pyrimidines. J. Org. Chem., 1964, 29(1), 219-221
- 57. F Khattab and T Kappe, Pyrido[2,3-d]pyrimidines, II. One step synthesis of pyrido[2,3-d]pyrimidines and pyrimido[4,5b]quinolines from 6-amino uracils. Monatsh. Chem., 1996, 127, 917-925
- R Niess. Acylation of Pyrido [2,3-d] pyrimidines via Condensation of 6-aminouracil derivatives. J. Org. Chem., 1972, 37, 978-991
- GW Rewcastle, BD Palmer. Synthesis of 6-substituted pyrido[3,4d]pyrimidin-4(3H)-ones via directed lithiation of 2-substituted 5aminopyridine derivatives. Issue 18, 1996
- AM Thompson, AJ Bridge. Prediction of Inhibitory Activity of Epidermal Growth Factor Receptor Inhibitors Using Grid Search-Projection Pursuit Regression Method.2011, 6(7)
- Komkov, Dhorokhov. Synthesis of new pyrido[2,3-d]pyrimidine derivatives by three-component condensation of 5-acetyl-4aminopyrimidines, cyclohexane-1,3-diones, and orthocarboxylic acid esters. Russ.Chemi.Bull. 2006, 55:11, 2085-90
- P Shanmugasundaram, N Harikrishnan, Synthesis and biological evaluation of pyridopyrimidine carboxylates. Indian J.Chem. 2011, 50B, 284-289
- 63. BR. Baker and PI Almaula, Analogs of tetrahydrofolic acid. On the mode of binding of the pyrimidyl moiety of n-(2-amino-4hydroxy-6-methyl-5-pyrimidylpropionyl)-*P*-aminobenzoyl-1glutamic acid to 5,10-methylenetetrahydrofolate dehydrogenase J. Heterocyclic Chem., 1964, 263-270
- 64. NasserS.M.Ismail. Pyrazolo[3,4-d]pyrimidine based scaffold derivatives targeting kinases as anticancer agents, Future Journal of Pharmaceutical Sciences, Volume 2, Issue 1, June 2016, 20-30
- Gazzar, Hafez and Yakout, One-Pot Synthesis of Pyrido[2,3d]Pyrimidine-2-Thiones and a Study of Their Reactivity Towards Some Reagents. J. Chin. Chem. Soc., 2007, 54, 1303-1312.
- P Shanmugasundaram, N Harikrishnan and MS Kumar. Synthesis and biological evaluation of pyridopyrimidine carboxylates. Indian J.Chem. 2011, 50B, 284-289 Indian J.Chem. 2011, 50B, 284-289
- Osama M. ahmed. Synthèse derivatives of pyridopyrimidiniques, imidazopyridiniques and Evaluations. European Journal of Medicinal Chemistry, Volume 44, Issue 9, September 2009, 3519-3523
- Sladowska . Synthèse derivatives of pyridopyrimidines and derivatives. J. Med. Chem., 1998, 41, 4433-4441
- Samir M. E Moghazy. A review on fused pyrimidine derivatives. Sci Pharm. 2011 Jul-Sep; 79(3): 429–447
- Ibrahim DA, Ismail NS. Synthesis of new pyrido[2,3-d]pyrimidine derivatives by three-component condensation of 5-acetyl-4aminopyrimidines. European Journal of Medicinal Chemistry. Vol 46, Iss 12, 5727
- Yasser H. Sobhi M. Utility of 2-thioxo-pyrido[2,3-d]pyrimidinone in synthesis of pyridopyrimido[2,1-b][1,3,5]-thiadiazinones and [2,1- pyridopyrimido][1,3]thiazinones as antimicrobial agents, Chemistry Central Journal, December 2017, 1157
- 72. A Gangjee et al., Design, synthesis and biological evaluation of substituted pyrrolo [2, 3-d]pyrimidines as multiple receptor tyrosine kinase inhibitors and antiangiogenic agents.,Bioorganic and medicinal chemistry 16 (10), 5514-5528
- Hadfield JA, Pavlidis VH. Synthesis and anticancer activities 4oxobenzopyrano [2, 3-d]pyrimidines. Anti-cancer Drugs 1999; 10:591-5
- Bekhit AA, Fahmy HTY. Design and synthesis of some substituted-pyrazolyl-thiazolo [4, 5-d]pyrimidines as antiinflammatory,/antimicrobial Agents. Eur. J .Med Chem. 2002; 38(1):27-36
- Kim DC, Lee YR, Yang BS. Synthesis and biological evaluations of pyrazolo[3,4-d]pyrimidines as cyclin-dependent kinase 2 inhibitors. Eur J Med Chem 2003; 38(5):525-32

- Mohamed NR et al., pyrazolyl-thiazolo [4, 5-d]pyrimidines antitumor and /antimicrobial Agents. Eur J Med Chem 2002; 38(1):29-38
- Harunobu Mukaiyama. Novel pyrazolo[1,5-a]pyrimidines as c-Src kinase inhibitors that reduce IKr channel blockade, Bioorganic and medicinal chemistry, 2008
- 78. Design, synthesis and SAR of new-di-substituted pyridopyrimidines as ATP-competitive dual PI3Kα/mTOR inhibitors, Bioorganic and Medicinal Chemistry Letters Volume 27, Issue 14, 15 July 2017, Pages 3117-3122
- Oguro YDesign, synthesis, and evaluation of 5-methyl-4-phenoxy-5H-pyrrolo[3,2-d]pyrimidine derivatives: Bioorg Med Chem.2010, 18:7260-73
- Zaki, Y.H. A review on fused pyrimidine derivatives. Sci Pharm. 2011 Jul-Sep; 79(3): 429–447
- Park, H. J. Han, J.ACS National Meeting; American Chemical Society, Washington D. C United States, 2002.Recent Advances in Docking and Scoring. Current Computer-Aided Drug Design, 2005, 93-102
- Batra, S, Sabnis, Y, Yogesh, A. Current Computer-Aided Drug Design. Bioorg. Med. Chem., 2003, 11, 2293-2299
- Krovat. Recent Advances in Docking and Scoring. Current Computer-Aided Drug Design. 2007,3279 -3290
- L. Chen, J.A. Mayer. Inhibition of the p38 kinase suppresses the proliferation of human ER-negative breast cancer cells, Cancer Res. 69 (2009) 8853- 8861
- 85. A.S. Dhillon, S. Hagan. MAP kinase signalling pathways in cancer, Oncogene 26, 2007, 3279 -3290
- D.C. Kim, Y.R. Lee, B.S. Synthesis and biological evaluations of pyrazolo[3, 4-d]pyrimidines as cyclin dependent kinase 2 inhibitors, Eur. J. Med. Chem. 38 (2003) 525-532
- G. Traquandi, M. Ciomei. Identification of potent pyrazolo [4,3h]quinazoline-3-carboxamides as multi-cyclindependent kinase inhibitors, J. Med. Chem. 53 (2010) 2171-2187
- K. Oda, Y. Matsuoka. A comprehensive pathway map of epidermal growth factor receptor signaling, Mol. Syst. Biol. 2005, 49-55
- T. Macarulla, F.J. Ramos, J. Tabernero, Aurora kinase family: a new target for anticancer drug, Recent Pat. Anticancer Drug Discov. 3 (2008) 114-122.
- D.C. Kim, Y.R. Lee, B.S. Synthesis and biological evaluations of pyrazolo[3, 4-d]pyrimidines as cyclin dependent kinase 2 inhibitors, Eur. J. Med. Chem. 38 (2003) 525-532
- A. Trivedi, D. Dodiya. Facile one-pot synthesis and antimycobacterial evaluation of pyrazolo[3,4-d]pyrimidines Arch. Pharm., 341 (2008), pp. 435-439
- A. Trivedi, S. Vaghasiya, B. Synthesis and antimycobacterial evaluation of various 6-substituted pyrazolo[3, 4-d]pyrimidine derivatives Enzyme Inhib. Med. Chem., 25 (2010), 893-899
- K. Oda, Y. Matsuoka. A comprehensive pathway map of epidermal growth factor receptor signaling, Mol. Syst. Biol. 2005, 49-55
- 94. P. Traxler, G. Bold, J. Use of a pharmacophore model for the design of EGF-R tyrosine kinase inhibitors; 4-(phenylamino)pyrazolo[3,4-d]pyrimidines, J. Med. Chem. 40 (1997) 3601-3616
- T. Macarulla, F.J. Ramos, J. Tabernero, Aurora kinase family: a new target for anticancer drug, Recent Pat. Anticancer Drug Discov. 3 (2008) 114-122.
- 96. M. Kollareddy, P. Dzubak. Aurora kinases: structure, functions and their association with cancer, Biomed. 152:2008, 27-33
- X.J. Song, Y. Shao, X.G. DongMicrowave-assisted synthesis of some novel fluorinated pyrazolo [3, 4-d]pyrimidine derivatives containing 1,3,4-thiadiazole as potential antitumor agents, Chin. Chem. Lett., 22 (2011),1036-1038
- F. Denizot, R. LangRapid. Colorimetric assay for cell growth and survival. Modifications to the tetrazolium dye procedure giving improved sensitivity and reliability J. Immunol. Methods, 89 (1986). 271-277