PAPER • OPEN ACCESS

Acoustic Anthropogenic Noise Reduction In Pixel Priority Based Algorithm

To cite this article: N Rajkamal and G.R. Jothi lakshmi 2021 J. Phys.: Conf. Ser. 1979 012026

View the article online for updates and enhancements.

You may also like

- <u>Gate Bolt</u> M. Senthamil Selvi, S. Jansi Rani, A. Nisha et al.
- Load Allocation as Quality and secured in Mobile Cloud Networking Location
 G. Elizabeth Rani, G. V. Ajay Sukumar, T. Umesh Chandra et al.
- <u>IoT Based Energy System in A Facts of</u> <u>Principle Intrusion on Power</u> <u>Administration</u> M Rajasekaran, R Srinithi, S Sanjana et al.



This content was downloaded from IP address 14.139.187.124 on 12/09/2024 at 09:45

Acoustic Anthropogenic Noise Reduction In Pixel Priority Based Algorithm

Rajkamal.N¹, Dr.G.R.Jothi lakshmi²

¹Research Scholar, ²Associate professor

^{1,2} Department of Electronics and Communication Engineering, Vels Institute of science technology and Advanced studies (vistas) Chennai, Tamil Nadu, India

e-mail: 1 Kamalece189@gmail.com

Abstract. Priority pixel enhancement for removing hindrances in acoustics. In this paper underwater sound speed gradient monitoring systems grieved in various conditions data monitoring. Compress and decompress sound waves of water molecules travel through underwater makes monitoring hindrances to ocean monitoring sensors produce dithered image data retrieving is based on pixel based algorithm to get the original point of data legible to enhance the part of the image in the priority enhancement methods in under water sound monitoring systems.

Keywords:

1. Introduction

Acoustic signal processing is used for monitoring marine conditions, planning ocean experiments; designing ocean monitoring systems etc. analyzing the device performance is the major role for researchers. The device can be scrutinized in various environmental conditions for accurate output functions. The major drawback in acoustic signals transmitted in various frequencies are unwanted frequencies interrupted from environmental conditions like rain in sea, ocean living beings, tides and artificial hindrances like submarines, ships, ocean monitoring sensors which affected the data signals. The image collected from sensors should be in improper manner to extract clear image we are using pixel priority based selecting method for image enhancement and segmentation. Reduction of noise may enhance the quality of image.

2. Types Of Underwater Noises

In ocean lot of noises which is interrupted in transmission of acoustic signals. Some kind of noises which was created by natural resources and other type of noises such as manmade resources now we briefly know about the noises which affect the acoustic signals.

Ambient noise: Ocean is the home of lot of Aquarius like fishes, whales, sharks, dolphins, crocodile etc. Some of this spices producing sound to identify objects for food, obstacles and finding their enemy species. The sound which was produced by the species which crosses

Content from this work may be used under the terms of the Creative Commons Attribution 3.0 licence. Any further distribution of this work must maintain attribution to the author(s) and the title of the work, journal citation and DOI. Published under licence by IOP Publishing Ltd 1

Journal of Physics: Conference Series

1979 (2021) 012026 doi:10.1088/1742-6596/1979/1/012026

IOP Publishing

 kes skirinisiles to the signal transmission				
S.NO	AQURIAUMS	SOUND(dB)		
1	BLUE WHALE	163-223		
2	SPINNER	108-115		
	DOLPHIN			
3	HUMPBACK WHALE	144-174		
4	FIN WHALE	155-186		
5	GREY WHALE	142-185		

35dB in under water it makes skirmishes to the signal transmission

Table (1.1) Ambient noise

Anthropogenic noise:

It is artificial noise produced by manmade sources such as communication, ship navigation, defense, research and exploration and fishing, off shore industrial activity and the sound which was generated at wide range of frequencies, from few HZ to KHZ.

In anthropogenic noise it can be used for trade purpose some times it affects the sensation of the aquarium available in sea. the noise which was above 150 db can make fringes in the water, that fringes affect the clarity in the picture and reduce the quality of the pixel.

Here we enlist the manmade resources which is more than 150 db which affects the image in the under water communication systems.

S.NO	MANMADE SOURCES	SOUND(dB)
1	SUPPLY SHIP	181
2	WAR SHIP	186
3	SUBMARINES	193
4	LARGE TANKER	171
5	ACOUSTIC THERMOMENTRIC DEVICE FOR OCEAN MONITERING	195

Table (1.2) Anthropogenic Noise

3. Existing Method For Noise Removal

International Conference on Recent Trends in Con-) IOP Publishing	
Journal of Physics: Conference Series	1979 (2021) 012026	doi:10.1088/1742-6596/1979/1/012026

Many methods are used for image denoising the basic method used for image denoising is peak of signal to noise ratio (PSNR)

The average gradient value of the image (AGVI) is also a measurement parameter, by formula AGVI= $\Sigma M x=1 \Sigma N y=1 [Ax. f'(x, y) - Ay. f(x, y)]2$

 \blacktriangle x and \blacktriangle y is the gradient operator of the X and Y of the image M*N

The denoising values may varied by received gain of PSNR values and the method used for denoising image is adaptive varying window size method. It may have enabled through boot strap method followed steps known as resampling step and boot strap estimate.

Since square shaped windows of sizes 3^x3 , 5^x5 , 7^x7 , 9^x9 were used in simplest boot strap algorithm should perform 9 variance calculations with window size 3^x3 compare with fixed window based joining algorithm.




Fig (1.1) Denoising image in costal atmosphere



Fig (1.2) Denoising image in landscape atmosphere

The Algorithm which was implemented in the method which can be followed by wavelet based enhancement and monitoring in the following atmospheric conditions Fig (1.1) and Fig (1.2)

Algorithm: Based algorithm the image enhancement and denoising method may enabled by following methods.

- I. Extract the input image from the environment.
- II. Measurement of signal to noise ratio in the input image.
- III. Enabling wavelet decomposition method to convert frequency domain.
- IV. Estimate noise level and shrink the threshold value of the image.
- V. Shrink the coefficients of the wavelet transform.
- VI. Reconstruct the wavelets of the image.
- VII. Denoising the original image

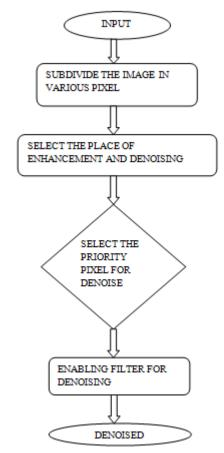
4. Pixel Priority Based Algorithm

In an input image consist of various pixels based on that subdivide the image into various pixels. The size of the image may be divided into various 3^x3 subdivisions for the place of enhancement of collecting data the priority given to the particular pixel available in that place. select the priority pixel for denoising and apply based on the pixel area we subdivide in to several segments and apply weighted average filter for denoising the image.

1979 (2021) 012026 doi:10.1088/1742-6596/1979/1/012026



Fig (1.3) Denoised image of underwater by sea divers



(1.4) Flow chart of priority based pixel selection

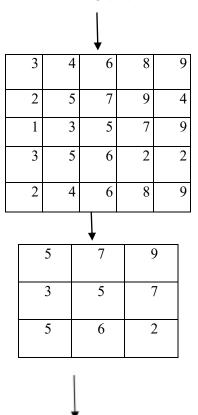
Every images are made up of pixels we split the single in to various pixels. one of the particular area of the image get enhance in clear type of pixel we optimize the technique. The pixels may splitted in to various segments. select the priority of the pixel for denoising the image. Enabling filter for denoising the image

5. Equations And Output

Journal of Physics: Conference Series









The image may splitted $5^{x}5$ segments based on the number of pixels available in that area may considered as the value of the pixel. The pixel available in enhancement data is considered as a priority pixel to convert Denoised enhanced image in $3^{x}3$ dimension based on that we enabled Mean of the image for denoising

IOP Publishing

Journal of Physics: Conference Series

1979 (2021) 012026 doi:10.1088/1742-6596/1979/1/012026

(0,0)	(0,1)	(0,2)	(0,3)	(0,4)
(1,0)	(1,1)	(1,2)	(1,3)	(1,4)
(2,0)	(2,1)	(2,2)	(2,3)	(2,4)
(3,0)	(3,1)	(3,2)	(3,3)	(3,4)
(4,0)	(4,1)	(4,2)	(4,3)	(4,4)

3	4	6	8	9
2	5	7	9	4
1	3	5	7	9
3	5	6	2	2
2	4	6	8	9

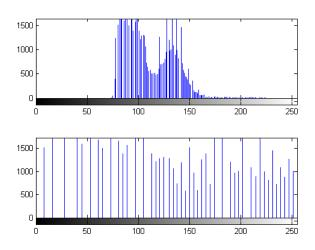
To enhance pixel (2,2) of the image size in to 3x3 size based on that area priority is 5

5	7	9
3	5	7
5	6	2

Mean filter= 1/9 * (5+7+9+3+5+7+5+6+2) = -5

The pixel used for enhancement of the image 3x3 matrix is 5.

6. Simulation Results



For equalize the image color and contrast the enhanced pixel size filter may have enabled by histogram equalization algorithm. As per the histogram the pixel color should be varied before algorithm is applied the contrast should diffuses in various angle of projection. Since the relative

distributions of the color channels change as result applying the algorithm based on this the probability of bright pixels is higher than dark pixels. the algorithm can be applied to the luminance or value channel without resulting in changes in the saturation of the color image.

7. Conclusion

In this paper we proposed a new incentive approach in denoising technique Normally in digital image processing there are various methods used for image enhancement and segmentation but the operations are presumed in atmospheric and exoatmospheric environments. under low pressure environmental conditions, the noise may extract by various type of filters but in ocean monitoring underwater ecosystem frequency and artificial device frequencies affects the data in high pressure environment. For extracting in acoustic signals various methods are enabled, here we proposed pixel priority based algorithm in acoustic signal processing.

References

- [1] K. Jemielniak "Some aspects of acoustic emission signal pre-processing "Journal of Materials Processing Technology 109 (2017).
- [2] Thomas Padois a b n, Franck Sgard b, Olivier Doutres a, Alain Berry "Acoustic source localization using a polyhedral microphone array and an improved generalized cross-correlation technique" Journal of Sound and Vibration 5 September (2016)
- [3] Rajeev Kumar, Nicholas Bennett, Adam Donald, Gabriela Martinez, and Edgar Velez, Schlumberger "3D Borehole Sonic Imaging for Input to Structural Modeling-A Quantitative Approach" journal of petroleum engineers, Bahrain, 18-2March2019.
- [4] Kazuko Sugimoto1, Tsuneyoshi Sugimoto1, Noriyuki Utagawa2 and Chitose Kuroda2 "Detection of resonance frequency of both the internal defects of concrete and the laser head of a laser Doppler vibrometer by spatial spectral entropy for noncontact acoustic inspection" Japanese Journal of Applied Physics vol 58. Published 3 July 2019
- [5] David L. Young, Brian C. McFall, and Duncan B. Bryant "Bubble Image Velocimetry with an Acoustic Camera" Engineer Research and Development Center (ERDC) Vicksburg United States May 2019
- [6] A. Hamouda a, Kh. Soliman b, S. El-Gharabawy a, M. Nassar a "Comparative study between acoustic signals and images for detecting seabed features" The Egyptian Journal of Aquatic Research Volume 45, Issue 2, June 2019, Pages 145-151.
- [7] Gaurav Aggarwal, Rekha "Acoustic Methodologies for Classifying Gender and Emotions using Machine Learning Algorithms" published on IEEE 2019 Amity International Conference on Artificial Intelligence (AICAI) 4-6 Feb. 2019.
- [8] Chien Cheng Chien; Yuma Kinoshita; Sayaka Shiota; Hitoshi Kiya "A retinex-based image enhancement scheme with noise aware shadow-up function"International workshop on advanced image technology Aug2019
- [9] Zhenglun Kong, Ting Li, Junyi Luo and Shengpu Xu "Automatic Tissue Image Segmentation Based on Image Processing and Deep Learning" Journal of Healthcare Engineering Volume 2019
- [10] Yudong Zhan, Min Chen, Seiichi Serikawa, Hyoungseop Kim "Underwater Optical Image Processing: a Comprehensive Review" journal of mobile networks and applications vol 22 issue 6 DEC 2017
- [11] G Kalpana, Research Scholar, Sathyabama University, India V Rajendran, Professor, Department of Physics, SSN College of Engineering, Chennai, India S Sakthivel Murugan, Assistant Professor, ECE Dept, SSN College of Engineering, Chennai, India "Study of denoising techniques for SNR improvement for underwater acoustic communication" Volume 13 No 2 Sep 2014 Journal of Marine Engineering and Technology.
- [12] V. Vijaya Baskar , V. Rajendran , and E. Logashanmugam"Study Of Different Denoising Methods For Underwater Acoustic Signal" Journal of Marine Science and Technology, Vol.

Journal of Physics: Conference Series

IOP Publishing

23, No. 4, pp. 414-419 (2015)

- [13] S. Ramji a,b,, G. Latha a , V. Rajendran a , S. Ramakrishnan b "Wind dependence of ambient noise in shallow water of Bay of Bengal" journal of Applied Acoustics 69 (2008) 1294–1298(elsevier)
- [14] G. R. Jothilakshmi & Arun Raaza & V. Rajendran1 & Y. Sreenivasa Varma3 & R. Guru Nirmal Raj "Pattern Recognition and Size Prediction of Microcalcification Based on Physical Characteristics by Using Digital Mammogram Images" Journal of Digital Imaging june 2018
- [15] K.karthika ,Dr.G.R.Jothi Lakshmi "A Survey on Lung Cancer Early Detection and Classification Using Image Processing Techniques"International journal of pharmatical research vol.12,issue 1 jan-march 2020
- [16] Dr.G.R.jothi Lakshmi Arun Raaza "Effective Detection of Mass Abnormalities and its Classification Using Multi-SVM Classifier with Digital Mammogram Images" IEEE International Conference on Computer, Communication, and Signal Processing (ICCCSP-2017)
- [17] Prof. Sagar Kothawade. (2020). Scale Space Based Object-Oriented Shadow Detection and Removal from Urban High-Resolution Remote Sensing Images. International Journal of New Practices in Management and Engineering, 9(04), 17 - 23.
- [18] G. R. Jothilakshmi *, Dr. Arun Raaza, Dr. Y. Sreenivasa Varma, Dr. V. Rajendran "A review of characteristic study of micro calcification using son mammogram images" International Journal of Engineering & Technology, 7 (2.33) (2018) 290-294
- [19] G. R. Jothilakshmi1, P. Sharmila and Arun Raaza "Mammogram Segmentation using Region based Method with Split and Merge Technique" Indian Journal of Science and Technology, Vol 9(40), DOI: 10.17485/ijst/2016/v9i40/99589, October 2016
- [20] G.R. Jothilakshmi, Dr. Arun Raaza, Dr.V. Rajendran, "Identification of Micro Calcification through its Physical Characteristics Using Mammogram Images" Journal of Advanced Research in Dynamical & Control Systems, 04-Special Issue, June 2017
- [21] K.Karthika, Dr.G.R.Jothi lakshmi "A Detailed Survey on Early Prediction of Lung Cancer and Its Classification through Measurement of Physical Characteristics Using CT Images" International Journal of Advanced Science and Technology Vol. 29, No. 04, (2020).
- [22] Natarajan, B., Obaidat, M.S., Sadoun, B., Manoharan, R., Ramachandran, S. and Velusamy, N., 2020. New Clustering-Based Semantic Service Selection and User Preferential Model. IEEE Systems Journal. DOI: 10.1109/JSYST.2020.3025407.
- [23] Nataraj, S.K., Al-Turjman, F., Adom, A.H., Sitharthan, R., Rajesh, M. and Kumar, R., 2020. Intelligent Robotic Chair with Thought Control and Communication Aid Using Higher Order Spectra Band Features. IEEE Sensors Journal, DOI: 10.1109/JSEN.2020.3020971.
- [24] Babu, R.G., Obaidat, M.S., Amudha, V., Manoharan, R. and Sitharthan, R., 2020. Comparative analysis of distributive linear and non-linear optimised spectrum sensing clustering techniques in cognitive radio network systems. IET Networks, DOI: 10.1049/ietnet.2020.0122.
- [25] Sitharthan, R., Yuvaraj, S., Padmanabhan, S., Holm-Nielsen, J.B., Sujith, M., Rajesh, M., Prabaharan, N. and Vengatesan, K., 2021. Piezoelectric energy harvester converting wind aerodynamic energy into electrical energy for microelectronic application. IET Renewable Power Generation, DOI: 10.1049/rpg2.12119.
- [26] Sitharthan, R., Sujatha Krishnamoorthy, Padmanaban Sanjeevikumar, Jens Bo Holm-Nielsen, R. Raja Singh, and M. Rajesh. "Torque ripple minimization of PMSM using an adaptive Elman neural network-controlled feedback linearization-based direct torque control strategy." International Transactions on Electrical Energy Systems 31, no. 1 (2021): e12685. DOI: 10.1002/2050-7038.12685.